

# Effect of chitosan coating and drying on quality of Bombay duck (*Harpodon nehereus*)

<sup>1</sup>\*Jeyakumari, A., <sup>2</sup>Narasimha Murthy, L., <sup>1</sup>Visnuvinayagam, S., <sup>1</sup>Bindu, J. and <sup>1</sup>Laly, S. J.

<sup>1</sup>Indian Council of Agricultural Research - Central Institute of Fisheries Technology, Cochin 682 029, India <sup>2</sup>National Fisheries Development Board, Hyderabad, 500 052, India

#### Article history

# <u>Abstract</u>

Received: 18 August 2022 Received in revised form: 21 September 2023 Accepted: 25 October 2023

### **Keywords**

Bombay duck, acetic acid, malic acid, chitosan, drying, quality Bombay duck (Harpadon nehereus) is one of the most abundant and preferable marine species in the Maharashtra and Gujrat regions. While Bombay duck is mostly consumed in dried form, the major problems associated with traditionally sun-dried Bombay duck are contamination by insects or pests; uneven drying which leads to spoilage; and poor quality of the end product. Chitosan and its derivatives are used as an edible coating in food applications due to its antioxidant and antimicrobial actions. In the present work, the effect of chitosan coating and drying on the quality of Bombay duck was studied. Five different samples were prepared as follows: (i) control (without any treatment); (ii) diptreated in 1% acetic acid (AA); (iii) dip-treated in 0.5% chitosan dissolved in 1% acetic acid (CAA); (iv) dip-treated in 1% malic acid (MA); and (v) dip-treated in 0.5% chitosan dissolved in 1% malic acid (CMA). All samples were dried at 50°C. When biochemical, microbiological, and sensory analyses were assessed for four months, results indicated the sample coated with chitosan pre-dissolved in either acetic acid or malic acid had lower TVB-N (86.5 - 115.25 mg/100 g) and TPC (5.3 - 5.5 log<sub>10</sub> CFU/g) than the control (TVB = 163 mg/100 g; TPC = 7.4  $\log_{10}$  CFU/g); a similar trend was also observed for TBA values. Even though the microbial analysis revealed that TPC crossed the limit of acceptability (5.2  $\log_{10}$  CFU/g) by the second month in the control, AA, CAA, MA, and CMA levels were acceptable up to three months. Sensory analysis showed that the overall acceptability score was higher for sample coated with chitosan. These results suggested that chitosan coating and drying could improve the quality of dried Bombay duck.

© All Rights Reserved

DOI https://doi.org/10.47836/ifrj.31.1.11

# Introduction

Fish and fishery products are important sources of proteins, fats, essential amino acids, minerals, vitamins, and other nutrients. Approximately 20% of the artisanal catch of fishery products is dried by traditional sun drying methods, and consumed in the domestic market (Mukharjee et al., 1990). Bombay duck (Harpodon nehereus) is one of the most abundant and preferable marine species in the Maharashtra and Gujrat regions (Chakrabarti, 2010). Traditionally, the drying of Bombay duck is done by interlocking their jaws on bamboo scaffolds, which are then fixed in the sand by bars tied with thick ropes. Some significant problems associated with traditionally sun-dried Bombay duck is contamination by insects or pests, uneven drying, and longer drying times, which leads to spoilage and poor

quality of the end product. For this reason, a drying process under controlled temperature conditions has become very important in fish drying to achieve better quality dried fish products. Although the drying process reduces the moisture content and prevents bacterial spoilage, the addition of antioxidants or antimicrobial agents will further enhance the shelf life of dried fish products. Consequently, there is growing interest in antioxidants or antimicrobial agents from natural sources for food application.

Chitosan  $(\beta$ -(1,4)-2-amino-2-deoxy-Dglucopyranose) is a versatile biopolymer obtained by the deacetylation of chitin, which is found in the shell of crustaceans. The application of chitosan in seafood has been studied by various researchers for shelf-life extension and textural modification due to its intrinsic antioxidant and antimicrobial properties, and good film-forming ability (Mohan *et al.*, 2012; Remya *et* 

Email: jeya131@gmail.com

*al.*, 2015; Renuka *et al.*, 2016; Jeyakumari *et al.*, 2016a, 2016b; Morachis-Valdez *et al.*, 2017; da Silva Santos *et al.*, 2017). There is currently a need for novel fish-drying methods to control the enzymatic and microbial spoilage of fish. Organic acids such as acetic, citric, and lactic acids are most commonly used for various food preservation to inhibit metabolic reactions, microbial growth, and are generally recognised as safe (Dibner and Buttin, 2002; Rey *et al.*, 2012; Smyth *et al.*, 2018). Malic acid and its salts are also approved food additives by the European Union. It has been reported that malic acid could reduce microbial growth in meat products (Mohan and Pohlman, 2016; Olaimat *et al.*, 2018; Fernández *et al.*, 2021).

Very few studies have established the chitosan film wrapping for dried fish to improve the quality (Agustini and Sedjati, 2007; Vimala *et al.*, 2015). Viji *et al.* (2021) studied the edible coating of carboxymethyl chitosan for shelf-life extension of dried anchovies. To the best of our knowledge, there is no report on chitosan dip treatment using acetic and malic acids for improved production quality of dried Bombay duck. Based on these information, the present work was focused to study the effect of chitosan coating and drying on the quality of dried Bombay duck in comparison with fish treated with only organic acids (*i.e.*, acetic and malic acids).

#### **Materials and Methods**

### Sample preparation

Bombay ducks (200 - 250 g size) were procured from a fish market in Vashi, Navi, Mumbai, and brought to the laboratory in iced conditions. The fresh Bombay duck was cleaned, sliced, and washed with potable water. It was then subjected to a dip treatment of a 5% salt solution for 10 min to achieve an ideal salt content in the finished product. The five different samples were then prepared as follows: (i) control (without any treatment); (ii) dip-treated in 1% acetic acid (AA); (iii) dip-treated in 0.5% chitosan dissolved in 1% acetic acid (CAA); (iv) dip-treated in 1% malic acid (MA); and (v) dip-treated in 0.5% chitosan dissolved in 1% malic acid (CMA).

All samples were given a 10-min dip treatment. The control sample was dip-treated in a 5% salt solution after being drained, and was subjected to drying. In the case of the chitosan-organic acid treatment, the samples were first dip-treated in a 5% salt solution after being drained, then it was subjected to a dip treatment in chitosan/1% organic acid solution and dried. All samples were dried at 50°C for 14 h. The dried samples were then packed treatmentwise (200 g/pack) in high-density polyethylene pouches, which are impervious to microbial and insect attacks. Biochemical, microbiological, and sensorial analyses were carried out at monthly intervals for four months.

#### Biochemical analysis

Proximate composition and salt were analysed in accordance with the AOAC (2015) methods. Total volatile base nitrogen (TVB-N) was evaluated using the Conway micro-diffusion method (Conway, 1950). Peroxide value (PV) was estimated using the titrimetric method (AOAC, 2015). Thiobarbituric acid (TBA) was analysed according to Tarladgis *et al.* (1960).

# Sensorial evaluation

A sensory analysis of the dried fish samples was conducted after they were fried at 160 - 180°C for 2 min. The panellists were asked to evaluate the appearance, colour, flavour, texture, taste, and overall acceptability using 9-point hedonic scale; scores of 7 - 9 indicated "extremely liked," scores of 5 - 7 indicated "liked," and scores below 5 were the limit of acceptability (Tahra *et al.*, 2018).

#### Microbiological analysis

Total plate count (TPC) and *Staphylococcus aureus* were determined following the FAO (1992) method. *Escherichia coli* was determined following the FDA (2002) method.

#### Statistical analysis

The data obtained were analysed by a One-way analysis of variance (ANOVA) using IBM<sup>®</sup> SPSS<sup>®</sup> Version 16.0 software (SPSS Inc., Chicago, Illinois, USA). All mean separations were tested at a significance level of 5%.

# **Results and discussion**

#### Proximate composition

Proximate composition is one of the major factors that determine the nutritional value of food. The proximate composition of fish generally varies between species, and also from species to species; this variation is influenced by various factors, such as size, sex, age, geographical location, and season. The proximate composition and salt content of dried Bombay duck are presented in Table 1. The moisture content was 11.25 - 11.58%. The protein and lipid contents were 69.35 - 71.02 and 3.8 - 4.8%, respectively. These results were in accordance with previous reports for sun-dried Bombay duck (Bhattacharya *et al.*, 2016; Jamil *et al.*, 2017).

The protein content observed in the present work confirmed that Bombay duck could be good source of protein. The highest ash content was found in the control, AA, and CAA. These results were in accordance with previous reports on dried Bombay duck (Hossain *et al.*, 2015; Jamil *et al.*, 2017). Except for the control (10.25%), all samples had a salt content of 6.10 - 6.5% (Table 1), which was within the acceptable limit (*i.e.*, 7.5% salt) per Indian standards for fish products (IS 14950; Indian Standard, 2001). The variation of salt content between samples might have been due to different treatment processes followed during the sample preparation.

Table 1. Proximate composition of dried Bombay duck.								
Sample	Moisture (%)	Protein	Fat	Ash	Salt			
		(%)	(%)	(%)	(%)			
Control	$11.58\pm0.15$	$69.35\pm0.20$	$3.80\pm0.01$	$14.04\pm0.40$	$10.25\pm0.20$			
AA	$11.33\pm0.20$	$69.94 \pm 0.25$	$4.20\pm0.02$	$14.15\pm0.55$	$6.20\pm0.25$			
CAA	$11.25\pm0.05$	$71.02\pm0.01$	$4.8\pm0.01$	$13.05\pm0.60$	$6.35\pm0.30$			
MA	$11.30 \pm 1.20$	$70.65\pm0.55$	$3.95\pm0.05$	$13.50\pm0.85$	$6.10\pm0.35$			
CMA	$11.45\pm0.25$	$71.41\pm0.25$	$4.2 \pm 0.12$	$13.80\pm0.35$	$6.50\pm0.40$			

Results are mean  $\pm$  SD (n = 3). Control: without acid or chitosan treatment; AA: 1% acetic acid treated; CAA: 0.5% chitosan dissolved in 1% acetic acid treated; MA: 1% malic acid treated; and CMA: 0.5% chitosan dissolved in 1% malic acid treated.

# Changes in biochemical quality Moisture and pH

The moisture content of the dried samples showed an increasing trend during storage. Hoque et al. (2018) also observed a gradual increase in the moisture content of dried fish during storage. While the control was observed to have a higher moisture content (14.5%) at the end of the fourth month, and the others followed in the order of MA > AA > CMA > CAA, the moisture content in all the samples was within the acceptable limit of 15% (IS 14950; Indian Standard, 2001) throughout the storage period. The measurement of the pH value of fish muscle indicates the quality of the fish; the initial pH of dried Bombay duck varied between 5.8 - 6.54. Farid et al. (2014) observed an increasing trend in the pH value of dried fish stored at room temperature due to an increase in basic compounds. In the present work, there was no significant difference in the pH of dried fish during storage. There was, however, a significant difference (p < 0.05) in the pH of dried Bombay duck between treatments (Table 2), which might have been due to differences in the composition of the treatment used in the present work.

#### TVB-N

TVB-N measures biochemical quality indices of fish and fishery products. The initial TVB-N content of dried Bombay duck was 35.5 - 60.5 mg/100 g; this variation might have been due to different treatments applied in the present work. Several studies observed higher TVB-N values (71 -115 mg/100 g) for dried Bombay duck collected from local fish markets (Vijayan and Surendran, 2012; Hossain et al., 2015; Jamil et al., 2017). The lower TVB-N obtained in the present work indicated that the fish were dried under controlled conditions. In the present work, TVB-N showed an increasing trend during storage. This was also observed by previous researchers (Bhattacharya et al., 2016; Das et al., 2018). In the present work, CAA had lower TVB-N values (86.5 mg/100 g) than the other treatments and the control; this might have been due to the fact that chitosan coating could reduce the capacity of bacteria for oxidative deamination of non-protein nitrogen substances. A reduction in TVB-N content in chitosan-coated smoked tilapia fillets and fish steaks was also observed by previous researchers (Remya et al., 2015; da Silva Santos et al., 2017). There was a

G4 1	Samples	Moisture		TVB-N
Storage days		(%)	рН	(mg%)
	Control	$11.58\pm0.50^{\text{aA}}$	$6.54\pm0.1^{\text{cA}}$	$60.5\pm1.5^{\text{cA}}$
	AA	$11.33\pm0.25^{\text{aA}}$	$5.8\pm0.06^{\rm Aa}$	$45.2\pm3.5^{bA}$
0	CAA	$11.25\pm0.40^{\text{aA}}$	$6.1\pm0.15^{aB}$	$36.5\pm1.2^{\mathrm{aA}}$
	MA	$11.25\pm0.45^{aA}$	$5.9\pm0.18^{abA}$	$48.6\pm3.5^{\mathrm{bA}}$
	CMA	$10.8\pm0.50^{aA}$	$6.1\pm0.08^{abA}$	$35.5\pm2.5^{\mathrm{aA}}$
	Control	$11.9\pm0.60^{aA}$	$6.56\pm0.05^{cA}$	$75.5\pm2.8^{dB}$
	AA	$11.65\pm0.30^{abA}$	$5.85\pm0.08^{aA}$	$58.6\pm4^{bcBA}$
1 <sup>st</sup> Month	CAA	$11.58\pm0.60^{\mathrm{aA}}$	$6.05\pm0.1^{abA}$	$48.6\pm2^{aB}$
	MA	$11.45\pm0.55^{abA}$	$5.9\pm0.15^{aA}$	$65.8\pm4^{cB}$
	CMA	$11.5\pm0.55^{abA}$	$6.2\pm0.15^{bA}$	$52.4 \pm 1.8^{abB}$
	Control	$12.45\pm1.2^{aA}$	$6.58\pm0.1^{cA}$	$97.5\pm4^{cC}$
	AA	$12.35\pm0.55^{abcA}$	$5.85\pm0.09^{aA}$	$63.2\pm5.5^{aB}$
2 <sup>nd</sup> Month	CAA	$11.9\pm0.55^{aA}$	$6.1\pm0.09^{abA}$	$62.6\pm1.8^{\text{aC}}$
	MA	$11.9\pm0.35^{abA}$	$5.9\pm0.07^{aA}$	$84.2\pm5.5^{bC}$
	CMA	$11.9\pm0.45^{bcA}$	$6.25\pm0.06^{bA}$	$67.25\pm3^{aC}$
	Control	$13.85\pm1.2^{\text{bAC}}$	$6.62\pm0.06^{cA}$	$145\pm3.5^{\text{dD}}$
	AA	$12.65\pm0.55^{bcAB}$	$5.9\pm0.15^{aA}$	$82.4\pm4.2^{abC}$
3 <sup>rd</sup> Month	CAA	$12.04\pm0.55^{aA}$	$6.1\pm0.15^{abA}$	$75.5\pm2.5^{aD}$
	MA	$12.8\pm0.35^{bcAB}$	$5.85\pm0.05^{aA}$	$92.55\pm4.2^{\mathrm{cC}}$
	CMA	$12.25\pm0.45^{bcA}$	$6.3\pm0.04^{bA}$	$84.25\pm1.2^{\mathrm{bD}}$
	Control	$14.5\pm0.4^{bC}$	$6.62\pm0.15^{cA}$	$163\pm5.2^{\mathrm{aE}}$
	AA	$13.1\pm1.2c^{AB}$	$5.95\pm0.12^{aA}$	$110.65\pm3.8^{aD}$
4 <sup>th</sup> Month	CAA	$12.25\pm0.8^{aA}$	$6.15\pm0.12^{abA}$	$86.5\pm2^{aE}$
	MA	$13.65\pm0.45^{\rm cBC}$	$5.9\pm0.1^{aA}$	$125.2\pm3.8^{aD}$
	CMA	$12.8\pm0.55^{cAB}$	$6.3\pm0.08^{bA}$	$115.25\pm1.8^{aE}$

Table 2. Changes in moisture, pH, and TVB-N contents in Bombay duck during storage.

Results are mean  $\pm$  SD (n = 3). Means with different lower- and uppercase superscripts are significantly (p < 0.05) different between treatment and storage days, respectively. Control remained without acid or chitosan treatment; AA was treated with 1% acetic acid; CAA was treated with 0.5% chitosan dissolved in 1% acetic acid; MA was treated with 1% malic acid; and CMA was treated with 0.5% chitosan dissolved in 1% malic acid.

significant difference (p < 0.05) in the TVB-N content of dried Bombay duck during storage (Table 2). Connell (1995) suggested a limit of 200 mg/100 g TVB-N for salted and dried fish; accordingly, TVB-N values were within the limit of acceptability in all samples during the storage period.

# *Peroxide values and thiobarbituric acid-reactive substances*

PV and TBARS are most commonly used to assess lipid oxidation in food, and regarded as useful

index to measure the degree of oxidative rancidity. Initial PV ranged between 0.98 - 1.74 meq. O<sub>2</sub>/kg of fish. The PV then demonstrated an increasing trend during storage (Figure 1). The highest PV value was observed in the control (10.5 meq. O<sub>2</sub>/kg of fish), and the lowest PV value was found in CAA (6.2 meq O<sub>2</sub>/kg of fish), followed by CMA (6.8 meq. O<sub>2</sub>/kg of fish) at the end of the storage period. A PV of more than 20 meq. O<sub>2</sub>/kg of oil for fish usually results in a rancid smell and taste (Reza, 2006). Accordingly, all the samples in the present work showed PV values

within the limit of acceptability. Das et al. (2018) observed higher PV for dried Bombay duck collected from a local market in different seasons; they also reported that temperature plays a major role in the fat oxidation of dried fish. In the present work, lower PV indicated that fish were under a controlled environment. Like PV. TBA values also demonstrated an increasing trend during storage (Figure 2). While the result showed that the control had TBA values of 1.7 mg malonaldehyde/kg at the

end of the storage period, CAA and CMA had lower TBA values of 0.82 - 0.85 mg malonaldehyde/kg. Vimaladevi *et al.* (2015) observed lower PV and TBA values for dried anchovies wrapped in chitosan-based film. TBA values lower than 3.0 mg malonaldehyde/kg in cured fish are generally considered an acceptable limit. Accordingly, all the samples had a TBA value within the acceptable limit throughout the storage period.

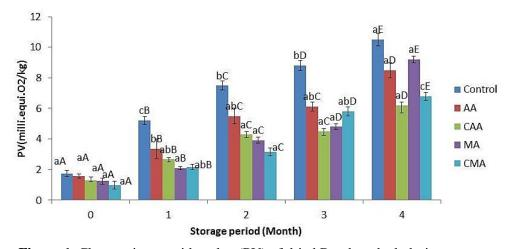


Figure 1. Changes in peroxide value (PV) of dried Bombay duck during storage.

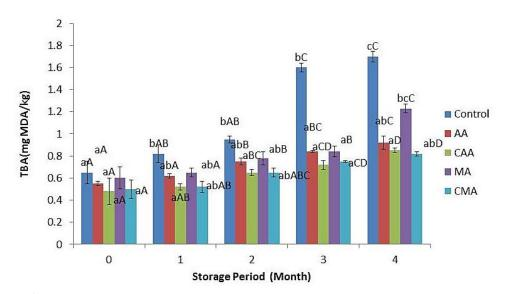


Figure 2. Changes in thiobarbituric acid value (TBA) of dried Bombay duck during storage.

# Overall acceptability

A sensory analysis showed that the scores for all dried fishes ranged from 6.8 - 9 using the 9-point hedonic scale. No insect infestation or broken pieces were observed in any of the dried samples throughout the storage period. These results indicated that the control had characteristic colour with a slight rancid odour during storage. Moreover, the chitosan treated samples (*i.e.*, CAA and CMA) had no rancid odour, and achieved a higher score for appearance and overall acceptability during storage. Sulieman and Allaahmed (2012) reported that TVB-N values were found to have an inverse relationship with the sensory scores of dried fish products. In the present work, overall acceptability coincided with biochemical quality as indicated by lower TVB-N, PV, and TBARS values; these results were in agreement with previous reports for chitosan- and thyme-oil-coated dried fish (Tahra *et al.*, 2018; Gore *et al.*, 2019) All dried samples in the present work were rated between "liked" and "extremely liked", and had TVB-N values between  $35.5 \pm 1.2$  to  $163 \pm 5.2$  mg/100 g.

#### Changes in microbial quality

The initial TPC in the dried Bombay duck ranged between  $3.6 - 3.9 \log_{10} \text{CFU/g}$ , and showed an increasing trend during storage (Figure 3); the recommended TPC for dried fish products for human consumption is 5  $\log_{10}$  (IS 14950; Indian Standard,

2001). A higher TPC value (5.1  $\log_{10}$  CFU/g) was observed for open sun-dried Bombay duck and shark meat by previous researchers (Guizani *et al.*, 2008; Das *et al.*, 2018). In the present work, while TPC values surpassed the acceptable limit in the control during the second month of storage; AA, CAA, MA, and CMA levels were acceptable for up to three months. These results indicated that the sample coated with chitosan pre-dissolved in either acetic acid or malic acid had lower TPC levels than the samples treated by acetic acid or malic acid treated alone and the control.

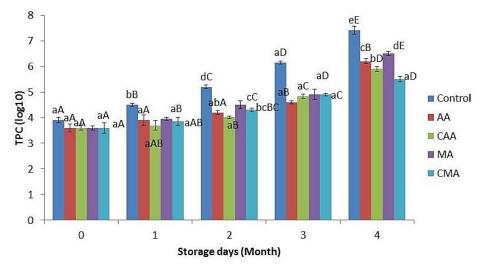


Figure 3. Changes in total plate count (TPC) of dried Bombay duck during storage.

The bioactivity of chitosan is mainly due to the presence of the amine group in the C-2 position (Muthu *et al.*, 2021). While chitosan is not soluble in water, it is soluble in an acid-aqueous solution. When the chitosan is dissolved, the amino group (-NH<sub>2</sub>) of glucosamine units is converted to soluble protonated form (-NH<sup>+</sup>3) which provides the antimicrobial activity due to electrostatic interaction between polycationic chitosan and microbial cell surface (Jamilah *et al.*, 2008; Ghaly *et al.*, 2010; Masson, 2021). The electrostatic interaction results in changes in the permeability of the membrane wall, which provokes internal osmotic imbalance, thereby inhibiting microorganism growth.

Malic acid is generally used in food and beverage products as an acidulant, antioxidant, pH control agent, flavouring agent, and flavour enhancer (Fernández *et al.*, 2021). Several studies have observed microbial reduction in meat products treated with malic acid at a 0.5 - 3% concentration (Mohan and Pohlman, 2016; Olaimat et al., 2018; Fernández et al., 2021); they also reported that the antimicrobial activity of organic acids depends on the pH and buffering capacity of the food matrix. Vimaladevi et al. (2015) observed a lower TPC for dried anchovies wrapped in chitosan-based film; Agustini and Sedjati (2007) observed a significant decrease in TPC for 0.5% chitosan-coated and dried anchovies, and reported that apart from salting and drying, the application of chitosan as a coating material could reduce the bacterial load in dried fish than control; and Viji et al. (2021) observed that an edible carboxymethyl chitosan coating effectively controlled the spoilage in dried anchovies, which might have been due to the antibacterial activity of chitosan. Notably, Staphylococcus aureus and Escherichia coli were absent throughout the storage period, which indicated that the fish were cleaned and dried in hygienic conditions.

# Conclusion

It can be concluded that the combined effect of chitosan coating and drying of Bombay duck in controlled conditions reported in the present work could produce superior quality dried fish products with an extended shelf life. Furthermore, the chitosan-coated sample showed lower TVB-N, PV, TBA, and TPC values than the samples treated with acetic or malic acid, and the control. Sensory analysis concluded that the overall acceptability score was higher for fish coated with chitosan; these results suggested that chitosan coating and drying could reduce oxidation and the total bacterial count, and extend the shelf life of dried Bombay duck.

# Acknowledgement

The authors thank the Director, Indian Council of Agricultural Research - Central Institute of Fisheries Technology (ICAR-CIFT), Cochin for providing the necessary facilities to complete the present work. The technical assistance rendered by Smt. Priyanka A. Nakwa and Smt. Triveni Adiga of the Mumbai Research Centre of ICAR-CIFT are gratefully acknowledged. The present work was financially supported by the Indian Council of Agricultural Research (ICAR) in New Delhi, India.

## References

- Agustini, T. W. and Sedjati, S. 2007. The effect of chitosan concentration and storage time on the quality of salted-dried anchovy (*Stolephorus heterolobus*). Journal of Coastal Development 10(2): 63-71.
- Association of Official Chemists (AOAC). 2015. Official methods of analysis of AOAC International. 18<sup>th</sup> ed. United States: AOAC.
- Bhattacharya, T., Ghorai, T., Dora, K. C., Sarkar, S. and Chowdhury, S. 2016. Influence of chemical preservatives on the quality and shelf-life of dried Bombay duck (*Harpodon nehereus*). Asian Journal of Animal Science 11(1): 1-8.
- Chakrabarti, R. 2010. Improvement of cooking quality and gel formation capacity of Bombay duck (*Harpodon nehereus*) fish meat. Journal of Food Science and Technology 47(5): 534-540.

- Connell, J. J. 1995. Control of fish quality. United Kingdom: Fishing News.
- Conway, E. J. 1950. Micro-diffusion analysis and volumetric error. 5<sup>th</sup> ed. United Kingdom: Lockwood and Son Ltd.
- da Silva Santos, F. M., da Silva, A. I. M., Vieira, C. B., de Araújo, M. H., da Silva, A. L. C., Carneiro-da-Cunha, M. D. G., ... and de Souza Bezerra, R. 2017. Use of chitosan coating in increasing the shelf life of liquid smoked Nile tilapia (*Oreochromis niloticus*) fillet. Journal of Food Science and Technology 54(5):1304-1311.
- Das, R., Mehta, N. K. and Majumdar, R. K. 2018. Seasonal variations in biochemical and microbiological quality of three important dried fishes from Tripura market. International Journal of Fisheries and Aquatic Studies 6(6): 16-25.
- Dibner, J. J. and Buttin, P. 2002. Use of organic acids as a model to study the impact of gut microflora on nutrition and metabolism. Journal of Applied Poultry Research 11: 453-463.
- Farid, F. B., Latifa, G. A., Nahid, M. N. and Begum,
  M. 2014. Effect of sun-drying on proximate composition and pH of Shoal fish (*C. striatus*; Bloch, 1801) treated with salt and salt-turmeric storage at room temperature (27° 30°C). IOSR Journal of Agriculture and Veterinary Science 7(9): 1-8.
- Fernández, M., Rodríguez, A., Fulco, M., Soteras, T., Mozgovoj, M. and Cap, M. 2021. Effects of lactic, malic and fumaric acids on *Salmonella* spp. counts and on chicken meat quality and sensory characteristics. Journal of Food Science and Technology 58(10): 3817-3824.
- Food and Agriculture Organization (FAO). 1992. Manual of food quality control, 4. Rev. 1. Microbial analysis. Rome: FAO.
- Food and Drug Administration (FDA) 2002. Enumeration of *Escherichia coli* and the coliform bacteria. In Tomlinson, L. A. (ed). Bacteriological Analytical Manual, Chapter 4. United States: FDA.
- Ghaly, A., Dave, D., Budge, S. and Brooks, M. 2010. Fish spoilage mechanisms and preservation techniques - A review. American Journal of Applied Sciences 7: 859-877.

- Gore, S. B., Relekar, S. S., Kulkarni, A. K., Joshi, S. A., Pathan, J. G. K., Telvekar, P. A. and Bankar, S. S. 2019. Quality of traditionally salted and dried fishes of Ratnagiri Fish Market, Maharashtra. International Journal of Environmental Science and Technology 8(3): 663-673.
- Guizani, N., Al-Shoukri, A. O., Mothershaw, A. and Rahman, M. S. 2008. Effects of salting and drying on shark (*Carcharhinus sorrah*) meat quality characteristics. Drying Technology 26(6): 705-707.
- Hoque, M. M., Rayhan, A., Uddin, K. B. and Sarker, S. K. 2018. Qualitative assessment of improved traditional fish drying practices in Cox's Bazar. International Journal of Natural and Social Sciences 5(3): 30-36.
- Hossain, M. M., Hossain, M. D., Noor, M. A., Haque, A. S. M. T. and Kabir, M. A. 2015. Quality aspects of some dried fish products collected from different super shops of Dhaka city in Bangladesh. Journal of Sylhet Agricultural University 2(2): 283-287.
- Indian Standard. 2001. IS 14950 Fish-dried and dry salted specification. India: Indian Standard.
- Jamil, M. G. M., Hossain, M. N., Mia, M. M., Mansur, M. A. and Uga, S. 2017. Studies on the proximate composition, quality and heavy metal concentration of sun-dried Bombay duck and sun-dried Ribbon fish of Cox's Bazar district of Bangladesh. Journal of Environmental Science and Natural Resources 10(1): 55-60.
- Jamilah, M. B., Abbas, K. A. and Abdul Rahman, R. 2008. A review on some organic acids additives as shelf life extenders of fresh beef cut. American Journal of Agricultural and Biological Sciences 3(3): 566-574.
- Jeyakumari, A., Ninan, G., Joshy, C. G., Parvathy, U., Zynudheen, A. A. and Lalitha, K. V. 2016b. Effect of chitosan biochemical, on microbiological and sensory characteristics of restructured products from pangasius (Pangasianodon hypophthalmus). Fishery Technology 53: 133-139.
- Jeyakumari, A., Ninan, G., Joshy, C. G., Parvathy, U., Zynudheen, A. A. and Lalitha, K. V. 2016a. Effect of chitosan on shelf life of restructured fish products from pangasius (*Pangasianodon hypophthalmus*) surimi during chilled storage.

Journal of Food Science and Technology 53(4): 2099-2107.

- Masson, M. 2021. Antimicrobial properties of chitosan and its derivatives. In: Jayakumar, R. and Prabaharan, M. (ed). Chitosan for Biomaterials III, p. 131-168. Switzerland: Springer.
- Mohan, A. and Pohlman, F. W. 2016. Role of organic acids and peroxyacetic acid as antimicrobial intervention for controlling *Escherichia coli* O157:H7 on beef trimmings. LWT - Food Science and Technology 65: 868-873
- Mohan, C. O., Ravishankar, C. N., Lalitha, K. V. and Srinivasa Gopal, T. K. 2012. Effect of chitosan edible coating on the quality of double filleted Indian oil sardine (*Sardinella longiceps*) during chilled storage. Food Hydrocolloids 26: 167-174.
- Morachis-Valdez, A. G., Gómez-Oliván, L. M., García-Argueta, I., Hernández-Navarro, M. D., Díaz-Bandera, D. and Dublán-García, O. 2017. Effect of chitosan edible coating on the biochemical and physical characteristics of carp fillet (*Cyprinus carpio*) stored at -18°C. International Journal of Food Science and Technology 2017: 2812483.
- Mukharjee, S., Bondyapadhya, S. and Bose, A. N. 1990. An improved solar dryer for fish drying in the coastal belt. Journal of Food Science and Technology 27: 175-177.
- Muthu, M., Gopal, J., Chun, S., Devadoss, A. J. P., Hasan, N. and Sivanesan, I. 2021. Crustacean waste-derived chitosan: Antioxidant properties and future perspective. Antioxidants 10(2): 228.
- Olaimat, A. N., Al-Holy, M. A., Abu Ghoush, M. H. 2018. The use of malic and acetic acids in washing solution to control *Salmonella* spp. on chicken breast. Journal of Food Science 83: 2197-2203.
- Remya, S., Mohan, C. O., Bindu, J., Sivaraman, G. K., Venkateshwarlu, G. and Ravishankar, C. N. 2016. Effect of chitosan based active packaging film on the keeping quality of chilled stored barracuda fish. Journal of Food Science and Technology 53(1): 685-693.
- Renuka, V., Mohan, C. O., Kriplani, Y., Sivaraman, G. K. and Ravishankar, C. N. 2016. Effect of chitosan edible coating on the microbial quality of Ribbonfish, *Lepturacanthus savala* (Cuvier, 1929) steaks. Fishery Technology 53: 146-150.

- Rey, M. S., García-Soto, B., Fuertes-Gamundi, J. R., Aubourg, S. and Barros-Velazquez, J. 2012. Effect of a natural organic acid-icing system on the microbiological quality of commercially relevant chilled fish species. LWT - Food Science and Technology 46: 217-223.
- Reza, M. S., Azimuddin, K. M., Islam, M. N. and Kamal, M. 2006. Influence of ice storage on raw materials for the production of high quality dried fish products. Journal of Biosciences 6(1): 130-134.
- Smyth, C., Brunton, N. P., Fogarty, C. and Bolton, D. J. 2018. The effect of organic acid, trisodium phosphate and essential oil component immersion treatments on the microbiology of cod (*Gadus morhua*) during chilled storage. Food 7: 200.
- Sulieman, H. M. A. and Allaahmed, A. A. A. 2012. Effect of antimicrobial properties of pepper fruits on some spoilage organism of Sudanese wet-salted fermented fish (Fassiekh) product. World's Veterinary Journal 2(1): 05-10.
- Tahra, E., Hany, M. Y., Hercules, S., Louisa, L., Maria, I. T. and Ioannis, N. S. 2018. Shelf-life of smoked eel fillets treated with chitosan or thyme oil. International Journal of Biological Macromolecules 114: 578-583.
- Tarladgis, G. B., Watts, M. B. and Younathan, T. M. 1960. A distillation method for the quantitative determination of malonaldehyde in rancid foods. Journal of the American oil Chemists 37: 44-50.
- Vijayan, P. K. and Surendran, P. K. 2012. Quality aspects of dried fish marketed in the northeastern states of India. Fishery Technology 49: 167-171.
- Viji, P., Naveen, S., Madhusudana Rao, B., Debbarma, J. and Binsi, P. K. 2021. Effects of carboxymethyl chitosan on the biochemical and microbial quality of dried anchovy. Fishery Technology 58: 25-32.
- Vimaladevi, S., Panda, S. K., Xavier, K. A. and Bindu, J. (2015). Packaging performance of organic acid incorporated chitosan films on dried anchovy (*Stolephorus indicus*). Carbohydrate Polymer 127: 189-194.